

Document Title	General Requirements on SPAL
Document Owner	AUTOSAR
Document Responsibility	AUTOSAR
Document Identification No	009
Document Classification	Auxiliary

Document Version	2.2.0
Document Status	Final
Part of Release	4.0
Revision	2

Document Change History			
Date	Version	Changed by	Change Description
13.10.2010	2.2.0	AUTOSAR Administration	Changes in BSW12461: removed "All other registers shall be initialized by the start-up code" from description
30.11.2009	2.1.3	AUTOSAR Administration	Legal disclaimer revised
23.06.2008	2.1.2	AUTOSAR Administration	Legal disclaimer revised
31.10.2007	2.1.1	AUTOSAR Administration	Document meta information extendedSmall layout adaptations made
24.01.2007	2.1.0	AUTOSAR Administration	 Updated the use case in BSW12092 Deleted the supporting material in BSW12077 since it was referencing a rejected requirement BSW12161 Legal disclaimer revised "Advice for users" revised "Revision Information" added
18.01.2006	2.0.0	AUTOSAR Administration	 Split the document. Each SPAL driver now has its own requirements document. Changed the wake-up requirements. Added 3 requirements Changed 9 requirements Rejected 5 requirements
09.07.2005	1.0.0	AUTOSAR Administration	Initial release



Disclaimer

This specification and the material contained in it, as released by AUTOSAR, is for the purpose of information only. AUTOSAR and the companies that have contributed to it shall not be liable for any use of the specification.

The material contained in this specification is protected by copyright and other types of Intellectual Property Rights. The commercial exploitation of the material contained in this specification requires a license to such Intellectual Property Rights.

This specification may be utilized or reproduced without any modification, in any form or by any means, for informational purposes only.

For any other purpose, no part of the specification may be utilized or reproduced, in any form or by any means, without permission in writing from the publisher.

The AUTOSAR specifications have been developed for automotive applications only. They have neither been developed, nor tested for non-automotive applications.

The word AUTOSAR and the AUTOSAR logo are registered trademarks.

Advice for users

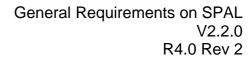
AUTOSAR specifications may contain exemplary items (exemplary reference models, "use cases", and/or references to exemplary technical solutions, devices, processes or software).

Any such exemplary items are contained in the specifications for illustration purposes only, and they themselves are not part of the AUTOSAR Standard. Neither their presence in such specifications, nor any later documentation of AUTOSAR conformance of products actually implementing such exemplary items, imply that intellectual property rights covering such exemplary items are licensed under the same rules as applicable to the AUTOSAR Standard.



Table of Contents

1	Scope of this Document	5
2	Requirements Guidelines	6
	2.1 Requirements quality	6
3	Acronyms and abbreviations	8
4	Related Documentation	9
	4.1 Deliverables of AUTOSAR	9
5	Conceptual Issues	10
	5.1 General Rules	10 10 10
6	Requirement Specification	12
	6.1.1 Functional Requirements 6.1.1.1 Configuration 6.1.1.1 [BSW12263] Object code compatible configuration concept 6.1.1.1.2 [BSW12056] Configuration of notification mechanisms 6.1.1.1.3 [BSW12267] Configuration of wake-up sources 6.1.1.2 Initialization 6.1.1.2.1 [BSW12057] Driver module initialization 6.1.1.2.2 [BSW12125] Initialization of hardware resources 6.1.1.2.3 [BSW12163] Driver module de-initialization 6.1.1.2.4 [BSW12461] Responsibility for register initialization 6.1.1.2.5 [BSW12462] Provide settings for register initialization 6.1.1.2.6 [BSW12463] Combine and forward settings for register	12 12 12 13 13 13 14 14
	initialization	15 16 16 17 17 18 18





6.1.1.4.1 [BSW12064] Change of operation mode during running oper	ation
18	
6.1.1.4.2 [BSW12448] Behavior after development error detection	19
6.1.1.5 Shutdown Operation	19
6.1.1.5.1 [BSW12067] Setting of wake-up conditions	19
6.1.2 Non-Functional Requirements (Qualities)	20
6.1.2.1 Timing requirements	20
6.1.2.1.1 [BSW12077] Non-blocking implementation	20
6.1.2.1.2 [BSW12078] Runtime and memory efficiency	20
6.1.2.2 Software design requirements	20
6.1.2.2.1 [BSW12092] Access to drivers	20
6.1.2.2.2 [BSW12265] Configuration data shall be kept constant	21
6.1.2.3 Process requirements	21
6.1.2.3.1 [BSW12264] Specification of configuration items	
· · · · · · · · · · · · · · · · ·	



1 Scope of this Document

This document specifies general requirements on Basic Software Modules of the following software layers:

- Microcontroller Abstraction Layer
- ECU Abstraction Layer

Those modules are of the following type:

- Drivers for µC-internal and external peripherals
- Handlers
- Interfaces

The selection of modules is derived from the WP Architecture BSW Module List and Layered Architecture. The following modules are in scope:

- Memory drivers and interfaces (internal/external EEPROM, Flash, Flash EEPROM Emulation)
- I/O drivers (PORT, ADC, DIO, PWM, ICU)
- I/O Hardware Abstraction
- ECU onboard communication drivers and handlers (SPI)
- System drivers (internal/external Watchdog, MCU, GPT, RAM test)

Constraints

First scope for specification of requirements on basic software modules are systems which are not safety relevant. For this reason safety requirements are assigned to medium priority.



2 Requirements Guidelines

Existing specifications shall be referenced (in form of a single requirement). Differences to these specifications are specified as additional requirements.

2.1 Requirements quality

All Requirements shall have the following properties:

- Redundancy Requirements shall not be repeated within one requirement or in other requirements
- Clearness
 All requirements shall allow one possibility of interpretation only. Only technical terms of the glossary may be used.
- Atomicity
 Each Requirement shall only contain one requirement. A Requirement is atomic if it cannot be split up in further requirements.
- Testability
 Requirements shall be testable by analysis, review or test.
- Traceability
 The source and status of a requirement shall be visible at all times.

2.2 Requirements identification

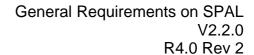
Each requirement has its unique identifier starting with the prefix "BSW" (for "Basic Software"). For any review annotations, remarks or questions please refer to this unique ID rather than chapter or page numbers!

2.3 Requirements structure

Each chapter shall be structured in the following way:

Functional Requirements:

- Configuration (which elements of the module need to be configurable)
- Initialization
- Normal Operation
- Shutdown Operation
- Fault Operation
-





Non-Functional Requirements:

- Timing Requirements
- Resource Usage
- Usability
- Output for other WPs (e.g. Description Templates, Tooling,...)
- _



3 Acronyms and abbreviations

Acronyms and abbreviations that have a local scope are not contained in the AUTOSAR glossary. These must appear in a local glossary.

Acronym:	Description:
CS	Chip Select
DIO	Digital Input Output
ECU	Electric Control Unit
HIS	Herstellerinitiative Software
ICU	Interrupt Capture Unit
MAL	Old name of Microcontroller Abstraction Layer (replaced by MCAL because 'MAL' is a French term meaning 'bad')
MCAL	Microcontroller Abstraction Layer
MCU	Microcontroller Unit
MMU	Memory Management Unit
Master	A device controlling other devices (slaves, see below)
Slave	A device being completely controlled by a master device
NMI	Non Maskable Interrupt
OS	Operating System
PLL	Phase Locked Loop
PWM	Pulse Width Modulation
RX	Reception (in the context of bus communication)
SPAL	Standard Peripheral Abstraction Layer (The name of this working
	group)
SFR	Special Function Register
RTE	Runtime Environment
WP	Work Package

Acronym:	Description:	
STD	Standard	
REQ	Requirement	
UNINIT	Uninitialized (= not initialized)	

As this is a document from professionals for professionals, all other terms are expected to be known.



4 Related Documentation

4.1 Deliverables of AUTOSAR

Glossary AUTOSAR_TR_Glossary.pdf

Layered Software Architecture AUTOSAR_EXP_LayeredSoftwareArchitecture.pdf

General Requirements on Basic Software Modules AUTOSAR_SRS_BSWGeneral.pdf

Specification of ECU State Manager AUTOSAR_SWS_ECUStateManager.pdf

4.2 Related standards and norms

4.2.1 HIS

[5] HIS API I/O Driver Specification V2.1.3



5 Conceptual Issues

5.1 General Rules

- 1. Don't do anything within our callbacks that exceeds 50 µs runtime this will affect the system performance too much.
- 2. Each driver specification is designed so that the driver itself will take care of atomicity and data integrity for data inside of the driver.
- 3. Application buffers shall be passed as pointers from the user to the driver.

5.2 List of drivers not affected by the clock frequency

The clock frequency is a parameter that has a very large influence to most of the drivers included in WP "Specification / Standardization of BSW". Below is a list of the software modules that do not have a direct dependency on the clock frequency:

- PORT
- DIO
- RAM test

Conclusion: Most of the drivers have a strong dependency of the clock frequency therefore it is very important to carefully consider the influence across the whole system when configuring each software component.

5.3 MCAL relevant ECU Power Modes

The drivers included in WP "Specification / Standardization of BSW" shall support the ECU power modes defined in the Specification of ECU State Manager.

Different clock modes have to be supported. All drivers shall support re-initialization with different configuration settings. Please refer to the document "ECU State

Manager".

5.4 Wake-up Scenarios

Due to different timing requirements (e.g. ECUs that wake up cyclically and only check some inputs and go to sleep again as fast as possible) different initialization procedures are necessary. Examples:

- Initialization after Wake-up
- Initialization after Power On Reset

Conclusion: It is not possible to have a standard wake-up sequence. This sequence depends on the microcontroller hardware and the system requirements. Current specified concept allows for a standardized way to handle wake-up signaling and offers the possibility to customize the actual wake-up sequence.



5.5 Scheduling and integration of drivers

Today, 90% of the functions of known ECUs are scheduled cooperatively. Reasons are:

- Technical: Lower overhead (task switch time and task stack consumption) in comparison to pre-emptive systems
- Technical: Better possibility to create a deterministic behavior
- Technical: It is easier to reach stable 95% system load with a cooperative system than with a full pre-emptive
- Historical: Many ECUs are using a cooperative scheduling concept

For this reason, all drivers shall allow to be used within a cooperatively scheduled system. They shall not implement blocking code and expect that they are pre-empted by the operating system. Implementation hint: use state machines instead of linear code.



6 Requirement Specification

6.1 General Requirements

This chapter contains general requirements which apply to all modules of the Microcontroller and ECU Abstraction Layers, but not necessarily to Basic Software Modules of other layers.

6.1.1 Functional Requirements

6.1.1.1 Configuration

6.1.1.1.1 [BSW12263] Object code compatible configuration concept

Initiator:	WP SPAL
Date:	06.12.2005
Short Description:	Object code compatible configuration concept
Type:	Changed
Importance:	High
Description:	The implementation of all driver modules shall allow the configuration of the following module parameter types at link time: • values written to hardware registers • values used within the driver module (e.g. timings) • callback functions Those parameters shall be placed in a module external initialization data structure.
Rationale:	Delivery of driver modules as object code
Use Case:	Internal development models of e.g. SVDO and Hella
Dependencies:	[BSW12264] Specification of configuration items [BSW12062] Selection of static configuration sets
Conflicts:	
Supporting Material:	Sophisticated software design techniques are necessary to achieve similar scalability and resource efficiency like source code.

6.1.1.1.2 [BSW12056] Configuration of notification mechanisms

Initiator:	BMW
Date:	03.05.2004
Short Description:	Configuration of notification mechanisms.
Type:	New
Importance:	High
Description:	All driver modules shall allow the static configuration of notification mechanisms. Pointers to callback functions shall not be passed via the API.
Rationale:	Flexibility and scalability
Use Case:	Give the possibility to run a driver within a protected operating system. Callbacks passed by the API and "pointing anywhere" cannot be used within a protected OS. MISRA recommends avoiding dynamic pointers to functions.
Dependencies:	



Conflicts:	
Supporting Material:	BMW Specification MCAL V1.0a, MISRA-C.

6.1.1.1.3 [BSW12267] Configuration of wake-up sources

Initiator:	WP SPAL
Date:	31.08.2004
Short Description:	Configuration of wake-up sources
Type:	New
Importance:	High
Description:	Wakeup sources shall be initialized by MCAL drivers and/or the MCU driver.
	Possible wake-up sources are e.g. reset, watchdog, NMI, interrupt etc.
Rationale:	Allow the configuration of MCU to wake-up.
Use Case:	The GPT interrupt is enabled by the GPT driver and should wake-up the
	MCU from Idle/Sleep/Stop mode.
Dependencies:	
Conflicts:	
Supporting Material:	

6.1.1.2 Initialization

6.1.1.2.1 [BSW12057] Driver module initialization

Initiator:	BMW
Date:	03.05.2004
Short Description:	Driver module initialization.
Type:	Changed (Sentence 'Running functions shall be cancelled with an error code' removed because very hard to implement)
Importance:	High
Description:	All driver modules shall implement an interface for initialization. This service shall initialize all module global variables and those SFRs that are used by this module.
Rationale:	Basic functionality.
Use Case:	
Dependencies:	[BSW12125] Initialization of hardware resources
Conflicts:	
Supporting Material:	BMW Specification MCAL V1.0a, MAL1.0.0

6.1.1.2.2 [BSW12125] Initialization of hardware resources

Initiator:	BMW
Date:	12.07.2004
Short Description:	Initialization of hardware resources
Type:	Changed (conflicts with existing requirement)
Importance:	High
Description:	All driver modules shall only initialize the configured resources. Resources
	that are not configured in the configuration file shall not be touched.
Rationale:	Allow integration with complex drivers without resource conflicts.
Use Case:	Timer channels 03 are used by the GPT driver, timer channels 46 are



	used by complex drivers
Dependencies:	BSW12057 Driver module initialization
Conflicts:	
Supporting Material:	

6.1.1.2.3 [BSW12163] Driver module de-initialization

Initiator:	WP SPAL
Date:	07.07.2004
Short Description:	Driver module de-initialization.
Type:	Changed (Sentence 'Running functions shall be cancelled with an error code' removed because very hard to implement)
Importance:	High
Description:	All driver modules shall implement an interface for de-initialization. This service shall reset all module global variables and all SFRs that are used by this module to their default reset value. Values of registers which are not writeable are excluded.
Rationale:	Shut down the module. Create the same conditions like before initialization. Empty queues.
Use Case:	
Dependencies:	
Conflicts:	
Supporting Material:	HIS I/O Driver Specification

6.1.1.2.4 [BSW12461] Responsibility for register initialization

Initiator:	WP SPAL
Date:	30.08.2005
Short Description:	Responsibility for register initialization
Type:	New
Importance:	High
Description:	 The following rules regarding initialization of controller registers shall apply to all driver implementations: If the hardware allows for only one usage of the register, the driver module implementing that functionality is responsible for initializing the register If the register can affect several hardware modules and if it is an I/O register it shall be initialized by the PORT driver If the register can affect several hardware modules and if it is not an I/O register it shall be initialized by the MCU driver One-time writable registers that require initialization directly after reset shall be initialized by the startup code
Rationale:	Unambiguous initialization of controller registers, no changes in driver implementation needed for different configurations.
Use Case:	 All registers concerning the flash module shall be initialized by the flash driver I/O Registers that can be used either for CAN, ADC or DIO shall be initialized by the PORT driver Registers that affect the clock settings of different hardware modules shall be initialized by the MCU driver Registers affecting the mapping of the register set, RAM or EEPROM shall be initialized in the startup code



Dependencies:	
Conflicts:	
Supporting Material:	I/O register: Everything that can affect the functionality of a port pin.

6.1.1.2.5 [BSW12462] Provide settings for register initialization

Initiator:	WP SPAL
Date:	30.08.2005
Short Description:	Provide settings for register initialization
Туре:	New
Importance:	High
Description:	The implementers of the respective driver modules have to publish all register initialization settings in the driver modules documentation.
Rationale:	The configurator (human or tool responsible for configuring the software) needs to get the register settings of the register that are not initialized directly by the driver
Use Case:	
Dependencies:	BSW12461
Conflicts:	
Supporting Material:	

6.1.1.2.6 [BSW12463] Combine and forward settings for register initialization

Initiator:	WP SPAL
Date:	30.08.2005
Short Description:	Combine and forward settings for register initialization
Type:	New
Importance:	High
Description:	The configurator shall combine all initialization settings from different drivers and check them for consistency (dependency and conflict). If this check is successful it shall forward those combined settings to the module that is responsible for initializing the hardware. If there are any inconsistencies, the configurator has to raise an error and the system build process has to be restarted.
Rationale:	Make sure all controller registers are used in a consistent way and all driver requirements on register initialization settings are fulfilled.
Use Case:	
Dependencies:	BSW12461 BSW12462
Conflicts:	
Supporting Material:	

6.1.1.2.7 [BSW12068] MCAL initialization sequence

Initiator:	WP SPAL
Date:	26.05.2004
Short Description:	MCAL initialization sequence
Туре:	New



Importance:	High
Description:	The modules of the MCAL shall be initialized in the following sequence: 1. disable global interrupts 2. initialize overall registers (MCAL system module) 3. initialize all drivers 4. global interrupts may be enabled
Rationale:	Defined initialization sequence without side effects.
Use Case:	Power On Reset
Dependencies:	
Conflicts:	
Supporting Material:	

6.1.1.2.8 [BSW12069] Wake-up notification of ECU State Manager

Initiator:	WP SPAL
Date:	26.05.2004
Short Description:	Wake-up notification of ECU State Manager
Type:	New
Importance:	High
Description:	All drivers of the SPAL that wake up from a wake-up interrupt shall report the wake-up reason to the ECU State Manager via the IO hardware abstraction. Notifications come from SPAL-drivers and shall be handled within the IO hardware abstraction module before the wake up reason is sent to the ECU state manager.
	Implementation hint: Usually this notification is done from the ISR of the wake-up.
Rationale:	The ECU State Manager needs the wake-up reason. It allows guaranteeing low consumption. For the ICU for instance, it avoids the report of non valid wake-up reasons (spikes).
Use Case:	The ISR of the associated wake-up interrupt calls the wake-up report function of the ECU State Manager if wake-up occurs.
Dependencies:	
Conflicts:	
Supporting Material:	

6.1.1.3 Normal Operation

6.1.1.3.1 [BSW157] Notification mechanisms of drivers and handlers

Initiator:	BMW
Date:	10.02.2004
Short Description:	Notification mechanisms of drivers and handlers
Type:	New
Importance:	High
Description:	All drivers and handlers of the AUTOSAR Basic Software shall implement the following notification mechanisms (configurable per module) for use within the Basic Software: • Polling (by reading a status information) • Callback functions • Error reporting function of the Development Error Tracer



	Event reporting function of the Diagnostic Event Manager
Rationale:	Flexible integration
	Avoidance of strong coupling and dependencies
Use Case:	The completion of an EEPROM write command can be signaled via a callback function or by setting status information (which is accessible via the module interface). A fault occurred during EEPROM writing (cell defective) can be signaled to the Diagnostic Event Manager.
Dependencies:	Review annotation #35 of Mr. Schumpelt/Bosch
Conflicts:	
Supporting Material:	

6.1.1.3.2 [BSW12169] Control of operation mode

Initiator:	WP SPAL
Date:	07.07.2004
Short Description:	Control of operation mode
Type:	New
Importance:	High
Description:	All driver modules that provide different operation modes shall provide a service for mode selection. This service allows switching from one operation mode to another operation mode without the need of de-initialization and new initialization.
Rationale:	Allow operation mode changes where a full de-initialization and a new initialization would cause not desired artifacts.
Use Case:	Switch EEPROM driver from normal mode to burst mode
Dependencies:	[BSW12064] Change of operation mode during running operation
Conflicts:	
Supporting Material:	

6.1.1.3.3 [BSW12063] Raw value mode

Initiator:	BMW
Date:	03.05.2004
Short Description:	Raw value mode
Type:	New
Importance:	High
Description:	All driver modules shall only support raw value mode. In this mode values
	passed via the API services are used directly without further scaling.
Rationale:	Scaling and adaptation to physical values is task of the ECU Abstraction
	Layer.
	Raw value mode provides the highest performance.
Use Case:	The I/O Hardware Abstraction converts a raw ADC value to a scaled value
	(e.g. voltage) and the other way round.
Dependencies:	
Conflicts:	
Supporting Material:	BMW Specification MCAL V1.0a, MAL1.6.0



6.1.1.3.4 [BSW12075] Use of application buffers

Initiator:	CAS
Date:	27.05.2004
Short Description:	Use of application buffers
Type:	New
Importance:	High
Description:	All drivers with random streaming capabilities (memory drivers) shall use application buffers. The caller shall not change the data during job processing of the driver.
Rationale:	Minimal RAM consumption, runtime efficiency
Use Case:	The EEPROM write service gets a pointer to the source data to be written. During EEPROM write operation the driver reads data from the application buffer. The EEPROM driver does not provide an own data buffer.
Dependencies:	
Conflicts:	
Supporting Material:	

6.1.1.3.5 [BSW12129] Resetting of interrupt flags

Initiator:	CAS
Date:	07.06.2004
Short Description:	Resetting of interrupt flags
Type:	New
Importance:	High
Description:	The ISRs shall be responsible for resetting the interrupt flags and calling the according notification function.
Rationale:	The notification functions can be user defined and therefore not allowed to have direct access to hardware.
Use Case:	
Dependencies:	
Conflicts:	
Supporting Material:	

6.1.1.4 Fault Operation

6.1.1.4.1 [BSW12064] Change of operation mode during running operation

Initiator:	BMW
Date:	03.05.2004
Short Description:	Change of operation mode during running operation
Type:	Changed (adapted to operation mode)
Importance:	High
Description:	All driver modules shall raise an error if the change of the operation mode leads to degradation of running operations. The running operation shall be maintained. Further comment: This error condition shall never happen in correct system designs.
Rationale:	
Use Case:	The SPI EEPROM operation mode is changed during a running SPI



	communication sequence.
Dependencies:	[BSW12169] Control of operation mode
Conflicts:	
Supporting Material:	BMW Specification MCAL V1.0a, MAL1.5.2

6.1.1.4.2 [BSW12448] Behavior after development error detection

Initiator:	WP SPAL
Date:	20.01.2005
Short Description:	Behavior after development error detection
Type:	New (general concept missing)
Importance:	High
Description:	In case of a development error detection, all driver modules shall
Rationale:	Uniform behavior of all SPAL modules. Avoid processing of wrong API parameters and thus avoid damage to hardware or dangerous system behavior.
Use Case:	The development error detection is enabled for a Driver. The driver service is called with a faulty input parameter value. The service shall NOT process the command (which might result in a serious malfunction).
Dependencies:	SRS BSW General: [BSW00338] Detection and Reporting of development errors [BSW00369] Do not return development error codes via API [BSW00323] API parameter checking This SRS: [BSW157] Notification mechanisms of drivers and handlers
Conflicts:	
Supporting Material:	

6.1.1.5 Shutdown Operation

6.1.1.5.1 [BSW12067] Setting of wake-up conditions

Initiator:	BMW
Date:	18.05.2004
Short Description:	Setting of wake-up conditions.
Type:	new
Importance:	High
Description:	All driver modules shall set their wake-up conditions depending on the
	selected operation mode.
Rationale:	Allow enabling of module specific wake-up interrupts.
Use Case:	Example:
	The ECU state manager switches the ECU power mode to
	'ECU_POWERMODE_SLEEP'.
	The modules 'GPT' and 'ICU' enable specific wake-up interrupts according
	to their configuration related to 'ECU_POWERMODE_SLEEP'.
Dependencies:	[BSW12169] Control of operation mode



Conflicts:	
Supporting Material:	BMW Specification MCAL V1.0a, MAL1.5.0

6.1.2 Non-Functional Requirements (Qualities)

6.1.2.1 Timing requirements

6.1.2.1.1 [BSW12077] Non-blocking implementation

Initiator:	CAS
Date:	27.05.2004
Short Description:	Non-blocking implementation
Туре:	Changed (13.04.2005: Note added)
Importance:	High
Description:	All drivers shall provide a non blocking implementation.
	Note: 'blocking implementation' in this requirement means 'insensible, uncooperative usage of processor time' like long term loops.
Rationale:	Avoid undetermined waiting times. Allow all drivers to be used within a cooperatively scheduled system.
Use Case:	The waiting loop for the 'ADC Conversion Ready Flag' shall have an additional timeout condition.
Dependencies:	
Conflicts:	
Supporting Material:	

6.1.2.1.2 [BSW12078] Runtime and memory efficiency

Initiator:	CAS
Date:	27.05.2004
Short Description:	Runtime and memory efficiency
Type:	New
Importance:	High
Description:	The drivers shall be coded in a way that is most efficient in terms of memory and runtime resources.
Rationale:	Avoid waste of resources.
Use Case:	Usage of the driver in embedded automotive systems.
Dependencies:	
Conflicts:	
Supporting Material:	

6.1.2.2 Software design requirements

6.1.2.2.1 [BSW12092] Access to drivers

Initiator:	WP SPAL
Date:	27.05.2004
Short Description:	Access to drivers
Type:	New



Importance:	High
Description:	If a driver is controlled by a handler or a manager, it is not allowed to bypass the handler/manager and access the driver's API directly.
	If a driver does not have a handler/manager above, it may be accessed directly.
Rationale:	Consistent access. Handlers and Managers shall not be bypassed.
Use Case:	The EEPROM driver is controlled exclusively by the NVRAM Manager via the EEPROM Abstraction module and the Memory Abstraction Interface. No other form of access to the EEPROM driver's API shall be allowed.
Dependencies:	
Conflicts:	
Supporting Material:	

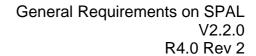
6.1.2.2.2 [BSW12265] Configuration data shall be kept constant

Initiator:	WP SPAL
Date:	12.09.2004
Short Description:	Configuration data shall be kept constant
Type:	New
Importance:	High
Description:	The contents of the init structure passed to the module via the init function shall be kept constant and available during runtime. Comment: Usually, this init data structure is located in ROM.
Rationale:	The module could access this structure at any time.
Use Case:	
Dependencies:	
Conflicts:	
Supporting Material:	

6.1.2.3 Process requirements

6.1.2.3.1 [BSW12264] Specification of configuration items

Initiator:	WP SPAL
Date:	06.12.2005
Short Description:	Specification of configuration items
Type:	Changed
Importance:	High
Description:	The SWS (software specification) shall specify for each configuration element • whether it is configurable before or after compile time • where this configuration item is located (init data structure, configuration header file *_Cfg.h)
Rationale:	Enable correct implementation of configuration parameters that allow for object code delivery
Use Case:	
Dependencies:	[BSW12263] Configuration after compile time
Conflicts:	





Supporting Material: --