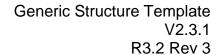


Document Title	Generic Structure Template
Document Owner	AUTOSAR
Document Responsibility	AUTOSAR
Document Identification No	202
Document Classification	Standard

Document Version	2.3.1
Document Status	Final
Part of Release	3.2
Revision	3

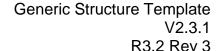
	Document Change History							
Date	Version	Changed by	Change Description					
28.02.2014	2.3.1	AUTOSAR Release Management	Add additional names for "virtual modules"					
05.06.2012	2.3.0	AUTOSAR Administration	Aligned definition for short names with XML-Schema					
27.04.2011	2.2.0	AUTOSAR Administration	 Added support for referencing external objects Added "Identifying M1 elements in packages" Legal disclaimer revised 					
23.06.2008	2.1.1	AUTOSAR Administration	 Legal disclaimer revised Rename document from "Template Modelling Patterns" to "Generic Structure Template" 					
20.12.2007	2.1.0	AUTOSAR Administration	 Updated Attributes of Identifiable Added "Hint to the Users" Added document identification no Added document classification 					
07.02.2007	2.0.2	AUTOSAR Administration	 Legal disclaimer revised "Advice for users" revised "Revision Information" added 					
27.06.2006	2.0.1	AUTOSAR Administration	Layout Adaptations					
19.05.2006	2.0.0	AUTOSAR Administration	Second release					
18.10.2005	1.0.0	AUTOSAR Administration	Initial release					





Special Note:

The current version of this document describes only a subset of the common modeling elements which are available in the package *GenericStructure* of the Meta-Model for AUTOSAR R3.0 [4].





Disclaimer

This specification and the material contained in it, as released by AUTOSAR is for the purpose of information only. AUTOSAR and the companies that have contributed to it shall not be liable for any use of the specification.

The material contained in this specification is protected by copyright and other types of Intellectual Property Rights. The commercial exploitation of the material contained in this specification requires a license to such Intellectual Property Rights.

This specification may be utilized or reproduced without any modification, in any form or by any means, for informational purposes only.

For any other purpose, no part of the specification may be utilized or reproduced, in any form or by any means, without permission in writing from the publisher.

The AUTOSAR specifications have been developed for automotive applications only. They have neither been developed, nor tested for non-automotive applications.

The word AUTOSAR and the AUTOSAR logo are registered trademarks.

Advice for users

AUTOSAR Specification Documents may contain exemplary items (exemplary reference models, "use cases", and/or references to exemplary technical solutions, devices, processes or software).

Any such exemplary items are contained in the Specification Documents for illustration purposes only, and they themselves are not part of the AUTOSAR Standard. Neither their presence in such Specification Documents, nor any later documentation of AUTOSAR conformance of products actually implementing such exemplary items, imply that intellectual property rights covering such exemplary items are licensed under the same rules as applicable to the AUTOSAR Standard.



Table of Contents

1	Introduction	5
1.1 1.2 1.3	Origins and Goals Change Process Terminology	5
2	Autosar Top level Structure	. 7
2.1	Identifying M1 elements in packages	. 7
3	Common Patterns	. 9
3 3 3	.2.1 ShortName	. 9 11 12 13
4	References	16
4.1 4.2	Normative ReferencesInformative References	



1 Introduction

1.1 Origins and Goals

AUTOSAR attempts to allow for a very flexible yet stable and reliable software engineering lifecycle through precise and formal description of all relevant aspects of a distributed system of embedded controllers and the corresponding executed software units.

The descriptions range from high level requirements on interfaces of software components to low level constraints on certain bits of a specific bus message. Various work packages in AUTOSAR determine the information that needs to be captured in the different descriptions.

For instance, in [5] it is defined how AUTOSAR software components need to be described, e.g. when a requirements specification is exchanged between OEM and supplier. The collection of attributes required specifying various AUTOSAR relevant artifacts like software components, ECUs and so on is called an *AUTOSAR template*. Once information is available a template is said to be filled out, leading to an *AUTOSAR description*.

The AUTOSAR template modeling guide [3] provides the formal means to define an AUTOSAR template. The various templates in AUTOSAR typically require a certain set of common features (e.g. a common byte order definition). Those features are collected in this document.

Therefore the common patterns for template model can be understood as an AUTOSAR standard library of modeling elements and patterns.

1.2 Change Process

Due to the nature of the document it is expected that not for each and every addition to the set of known patterns a full milestone cycle needs to be passed. Instead, new features may be requested for inclusion through AUTOSAR change requests.

1.3 Terminology

In this specification the key words MUST, MUST NOT, REQUIRED, SHALL, SHALL NOT, SHOULD, SHOULD NOT, RECOMMENDED, MAY, and OPTIONAL, when EMPHASIZED are to be interpreted as described in RFC 2119 [1].

The attributes of the classes introduced in this document are listed in form of class tables. They have the form shown in the example of the top-level element *AU-TOSAR*:



R3.2 Rev 3

AUTOSAR				
/12::AUTOSART	ГетрІа	tes::GenericStr	ucture::Infrastructure::Autosar	
Root element of an AUTOSAR description, also the root element in corresponding KML documents.				
RObject				
Datatype	Mul.	Link Type	Attribute Description	
dminData	01	aggregation		
RPackage 0* aggregation Top level packages of a description.				
/ 8 (12::AUTOSART coot element of ML documents RObject Datatype dminData	I2::AUTOSARTempla Coot element of an AU ML documents. RObject Datatype Mul. dminData 01	M2::AUTOSARTemplates::GenericStr coot element of an AUTOSAR descrip ML documents. RObject Mul. Link Type dminData 01 aggregation	

The headers in the table have the following meaning:

Class: The name of the class as defined in the UML model.

Package: The UML package the class is defined in. This is only listed to help locating the class in the overall metamodel.

Class Description: The comment the modeler gave for the class.

Base Classes: If applicable, the list of direct base classes.

Attribute: The name of an attribute of the class. Note that AUTOSAR does not distinguish between class attributes and owned association ends.

Datatype: The datatype of an attribute of the class.

Multiplicity: The assigned multiplicity of the attribute, i.e. how many instances of the given datatype are associated with the attribute.

Link Type: Specifies, whether the attributes is part of the class (aggregation) or just referenced by it (reference). Instance references are also indicated in this field (refer to [3] for details).

Attribute Description: The comment the modeler gave for the class attribute.



2 Autosar Top level Structure

2.1 Identifying M1 elements in packages

Packages are used to organize AUTOSAR M1 models. AUTOSAR itself publishes M1 models as part of the released standard. In order to clearly identifying such model elements, the following rules apply:

- Model elements standardized by AUTOSAR live in a top-level package of which the shortName is AUTOSAR. This means that data elements which are defined by an OEM or supplier should not live in a top level package named AUTOSAR.
- Model elements for which AUTOSAR specification already defines a standardized name (such as platform types) live in a top-level package of which the shortName is created according to the following pattern.

```
AUTOSAR {module}[ {postfix}]/{kind}s
```

{module} denotes the module (as module abbreviation) respectively the shortName of the related AUTOSAR document if there is no module abbreviation available. Basically it is one of:

Can, Fr, LinIf, Lin, Spi, Eep, Fls, Port, Dio, Pwm, Icu, Adc, Gpt, Mcu, Wdg, RamTst, WdgIf, Ea, CanIf, FrIf, Crc, Os, ComM, EcuM, EcuC, Det, FiM, CanNm, FrNm, Com, PduR, CanTrcv, FrTrcv, CanTp, FrTp, Dcm, Dem, Fee, NvM, SchM, MemIf, WdgM, IpduM, CanSM, LinSM, FrSM, Nm

StandardTypes, PlatformTypes, CompilerAbstraction, CommunicationStackTypes, MemoryMapping

{kind} denotes the kind of element. The value is the name of a direct Subclass of ArElement. Basically it is one of

SwService, SwAxisType, SwAddrMethod, SwCodeSyntax, SwRecordLayout, BaseType, DataConstr, PhysicalDimension, Unit, CompuMethod, Implementation, HWElement, Datatype, ConstantSpecification, ComponentType, PortInterface, InternalBehavior, ModeDeclarationGroup, EcuSwComposition, System, AbstractSignal, EcuParameterDefinition, ModuleDef, EcuConfiguration, ModuleConfiguration, BswBehavior, BswImplementation, BswModuleDescription

- { postfix} denotes additional nameparts separated by " ". These name parts follow the [BSW00347] as specified in [8]. Basically it is a combination of
 - <Vendor-ld>
 - <Vendor specific Name>

Example: for shortName path of AUTOSAR specified elements.

/AUTOSAR NvM/Datatypes/RequestResultType



Generic Structure Template V2.3.1 R3.2 Rev 3

/AUTOSAR_PlatformTypes/Datatypes/uint8



3 Common Patterns

The nature of the common patterns given below is similar to the standard library of a compiler: a set of predefined structures and elements to be used in an AUTOSAR template model.

3.1 Primitive Types

In addition to the fundamental primitive types given in [3], more content related types are offered for usage in template models. They are:

DateTime: This datatype represents a timestamp. While the actual representation of its values depends on the platform used (e.g. XML, database systems, ...) the definitions of timestamps defined in ISO 8601 [7] SHOULD be followed.

Identifier: This datatype represents a string that follows the rules of C-Identifiers.

3.2 Identifiable Properties

The base class *Identifiable* defined in [3] has further content related attributes, which are shown in Figure 1:

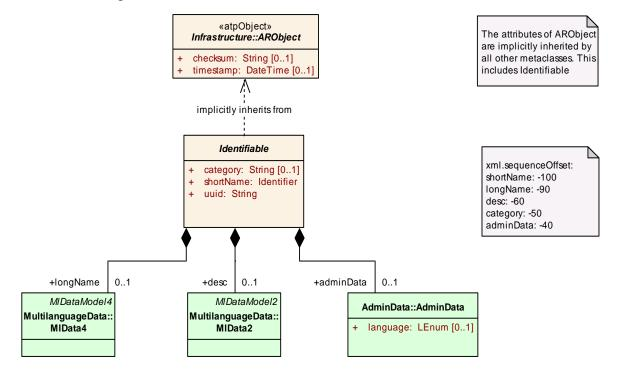


Figure 1: Base class *Identifiable* and its content relevant attributes.

The attributes are given in the following class tables:



Class	Identifiable {abstract}						
Package	M2::AUTOSARTemplates::GenericStructure::Infrastructure::Identifiable						
Class Description		Instances of this class can be referred to by their identifier (while adhering to namespace borders).					
Base Class(es)	ARObject						
Attribute	Datatype			Attribute Description			
shortName	Identifier			Use <shortname> to generate a short name for the context element, which enables it to be **.</shortname>			
longName	MIData4	01	aggregation	Use <longname> to create a comprehensive name for the context element.</longname>			
desc	MIData2	01	aggregation	<desc> represents a general but brief description of the object in question.</desc>			
category	String	01	aggregation	This element assigns a category to the parent element. The category can be used by a semantic checker in post-processes to ensure that the parent object is defined correctly i.e. has the right number of elements for example.			
adminData	AdminData	01	aggregation	<admindata> can be used to set administrative information for an element. This administration information is to be treated as metadata such as revision id or state of the file. There are basically four kinds of metadata * The language and/or used laguages. * Revision information covering e.g. revision number, state, release date, changes. Note that this information can be given in general as well as related to a particular company. * Document metadata specific for a company * Formatting controls that can affect layouts for example. * Revision information for the element.</admindata>			
uuid	String	1	aggregation	The purpose of this attribute is to provide a globally unique identifier for an instance of a metaclass. The values of this attribute should be globally unique strings prefixed by the type of identifier. For example, to include a DCE UUID as defined by The Open Group, the UUID would be preceded by "DCE:". The values of this attribute may be used to support merging of different AUTOSAR models. The form of the UUID (Universally Unique Identifier) is taken from a standard defined by the Open Group (was Open Software Foundation). This standard is widely used, including by Microsoft for COM (GUIDs) and by many companies for DCE, which is based on CORBA. The method for generating these 128-bit IDs is published in the standard and the effectiveness and uniqueness of the IDs is not in practice disputed. If the id namespace is omitted, DCE is assumed.			



				An example is "DCE:2fac1234-31f8-11b4-a222- 08002b34c003".
introduction	DcoumentaionBlock	01	aggregation	This represents more information about how the object in question is built or is used. Therefore it is a DocumentationBlock.

3.2.1 ShortName

The shortName of an identifiable element is defined by the following regular expression: ([a-zA-Z][a-zA-Z0-9_]{0,127})+

3.2.2 LongName

The longName of identifiable elements can be described in different languages. For each language a L4 element may be described. This element indicates the language of the long name.

Class	MIData4
Package	M2::AUTOSARTemplates::GenericStructure::CommonPatterns::MultilanguageData
Class Description	MultilanguageLongName
Base Class(es)	ARObject, MIDataModel4

Class	MIDataModel4 {abstract}					
Package	M2::AUTOSA	RTemplate	s::GenericStructur	e::CommonPatterns::LanguageDataModel		
Class Description	n Multilanguage	eDataMode	lForLongNames			
Base Class(es)	ARObject	ARObject				
Attribute	Datatype	Mul.	Link Type	Attribute Description		
14	L4	1*	aggregation			

Class	< <atpmixeds< th=""><th>tring>> L4</th><th></th><th></th></atpmixeds<>	tring>> L4				
Package	M2::AUTOSA	RTemplate	s::GenericStructure	e::CommonPatterns::LanguageDataModel		
Class Description		MixedContentForLongNames in one particular language. The language is dentoted in the attribute I.				
Base Class(es)	ARObject, Mix	ARObject, MixedContent4				
Attribute	Datatype	Mul.	Link Type	Attribute Description		
	LEnum	0*	aggregation			



3.2.3 Description

The description of identifiable elements can be described in different languages. For each language a L4 element may be described. This element indicates the language of the description.

Class	MIData2
Package	M2::AUTOSARTemplates::GenericStructure::CommonPatterns::MultilanguageData
Class	MultiLanguageOverviewParagraph
Description	This is the content of a multilingual paragraph in an overview item.
Base Class(es)	ARObject, MIDataModel2

Class	MIDataModel2 {abstract}						
Package	M2::AUTOSAR	M2::AUTOSARTemplates::GenericStructure::CommonPatterns::LanguageDataModel					
Class Description	Multilanguage[MultilanguageDataModelForOverviewParagraph					
Base Class(es)	ARObject	ARObject					
Attribute	Datatype	Mul.	Link Type	Attribute Description			
12	L2	1*	aggregation				

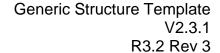


Class	< <atpmixedstring>> L2</atpmixedstring>							
Package	M2::AUTOSARTemplates::GenericStructure::CommonPatterns::LanguageDataModel							
Class Description	MixedContentForOverviewParagraph in one particular language. The language is dentoted in the attribute I.							
Base Class(es)	ARObject, MixedContent2							
Attribute	Datatype	Mul.	Link Type	Attribute Description				
	LEnum	0*	aggregation					

3.2.4 AdminData

Class	AdminData						
Package	M2::AUTOSARTemplates::GenericStructure::CommonPatterns::AdminData						
-	<admindata> can be used to set administrative information for an element. This administration information is to be treated as metadata such as revision id or state of the file. There are basically four kinds of metadata</admindata>						
	* The language and/or used laguages.						
Class Descrip- tion	* Revision information covering e.g. revision number, state, release date, changes. Note that this information can be given in general as well as related to a particular company.						
	* Document metadata specific for a company						
	* Formatting controls that can affect layouts for example.						
	* Revision information for the element.						
Base Class(es)ARObject							
Attribute	Datatype	Mul.	Link Type	Attribute Description			
language	LEnum	01	aggregation	This attribute specifies the master language of the document or the document fragment. The master language is the one in which the document is maintained and from which the other languages are derived from.			
usedLanguages	MIData10	01		Use <usedlanguages> to enter all other languages, in addition to the document language, which are used an a document or a section of a document.</usedlanguages>			
docRevision	DocRevision	0*		Use <docrevision> , to generate information on the corresponding document version.</docrevision>			
sdg	Sdg	0*	aggregation	<sdg> (Special Data Group) is a backdoor used to handle elements that has not yet been defined in a DTD. The <sdg> is a containder for one or several <sd> that defines new elements and carries the information. Special Data should only be used moderately since all elements should be defined in the dtd. Thereby should SDG be considered as a temporary sollution when elements are missing. If a <sdgcaption> element is created along with a <shortname> it is possible to reference the <sdg> structure via a <xref>.</xref></sdg></shortname></sdgcaption></sd></sdg></sdg>			

3.2.5 Introduction





Introduction provides a set of paragraphs to describe **how** the object shall be used. It is mainly intended to specify references to existing objects (files) outside of AUTOSAR using xref. It is not intended to evaluate any of these objects in AUTOSAR.



3.3 Byte Order

When more than one byte is stored in the memory the order of those bytes may differ depending on the architecture of the processing unit. If the least significant byte is stored at the lowest address this architecture is called little endian and otherwise it is called big endian.

ByteOrder is very important in case of communication between different PUs or ECUs.

If specifying a byte-order, template classes SHALL use the following enumeration:

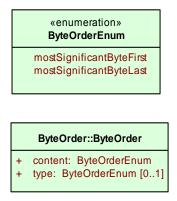


Figure 2: Enumeration to indicate byte order of a processing unit.



4 References

In this section the references used in this specification are listed. They are separated into normative and non-normative (informative) references.

4.1 Normative References

- [1] Key words for use in RFCs to Indicate Requirement Levels. Network Working Group, S. Brandner, Harvard University, 1997. http://www.ietf.org/rfc/rfc2119.txt
- [2] Guide to the SI, with a focus on usage and unit conversions: NIST Special Publication 811, 1995 Edition, by Barry N. Taylor. Guide for the Use of the International System of Units (SI).
- [3] Template UML Profile and Modeling Guide AUTOSAR_TemplateModelingGuide.pdf.
- [4] AUTOSAR Meta-Model AUTOSAR_MetaModel.EAP
- [8] AUTOSAR General Requirements on Basic Software AUTOSAR_SRS_General.pdf

4.2 Informative References

- [5] Software Component Template, AUTOSAR_SoftwareComponentTemplate.pdf
- [6] MSR-SW Element Attribute Documentation V2.2.2. http://www.msr-wg.de/medoc/download/
- [7] ISO 8601:2004, Representation of dates and times, published ISO standard, http://www.iso.org/iso/en/CatalogueDetailPage.CatalogueDetail?CSNUMBER=40874